

Mechanisms for the release of halogens from sea-salt particles by free radical reactions

Michael Mozurkewich

Department of Chemistry and Centre for Atmospheric Chemistry, York University, North York, Ontario, Canada

Abstract A possible source of gas phase bromine in the Arctic winter and early spring is the sea-salt aerosol. In this paper, chemical mechanisms for the release of photochemically active bromine from sea-salt are examined. The first of these is oxidation of bromide to elemental bromine by peroxydisulfuric acid (Caro's acid) produced by the free radical chain oxidation of S(IV). The chain reaction could be initiated in the dark by NO_2 or, following polar sunrise, by the reaction of ozone with superoxide. Although the yield of Caro's acid at 298 K is small, the yield may increase at the low temperatures encountered in the Arctic. This could result in the conversion of a large fraction of the initial sea-salt alkalinity to Caro's acid. Caro's acid is known to oxidize bromide to Br_2 . Since this mechanism requires low temperatures and high SO_2 concentrations, it is only effective during the winter and early spring and should not oxidize significant amounts of halides in the global marine boundary layer. A second possible mechanism is the free radical oxidation of aqueous bromide to bromine by OH and HO_2 . This may be effective at moderate pH and may contribute to Br cycling on a global scale. The evaluation of both mechanisms is highly uncertain because of incomplete physical-chemical data. In addition to these primary release mechanisms, there are possible autocatalytic cycles for the release of bromine from sea-salt. These involve the gas phase production of either BrO or HOBr and the return of these species to the sea-salt particles where they initiate additional oxidation of bromide. The efficiency of these cycles should depend critically on the relative amounts of HOBr and HBr produced by the gas phase chemistry. These mechanisms do not appear to be effective as sources of photochemically active Cl.

Introduction

A dramatic loss of surface layer ozone has been observed shortly after polar sunrise in the Arctic [Bottenheim *et al.*, 1990]. This loss is associated with a large increase in the amount of "filterable" Br present in the atmosphere. Barrie *et al.* [1988] have proposed that the ozone loss is caused by a catalytic cycle involving Br atoms. There is also evidence for halogen atom oxidation of hydrocarbons during polar sunrise [Jobson *et al.*, 1994]. It appears that the filterable Br is inorganic but is not HBr; this implies that it is in a photochemically active form, such as HOBr or Br_2 [Li *et al.*, 1994].

Computational studies [Barrie *et al.*, 1988; McConnell *et al.*, 1992; Fan and Jacob, 1992] have shown that the observed filterable Br can produce significant ozone loss if it is in a photochemically active form. Reactions with hydrocarbons eventually convert the active Br into inactive HBr; the HBr returns to the particle phase. As a result, these models require a means of recycling HBr into an active form; a variety of proposals have been made as to how this is accomplished. The models assume an initially high concentration of active gas phase Br.

The initial source of the filterable Br has not yet been identified. The air masses do contain particulate Na; this is presumably from sea-salt. However, the Br/Na ratios reported by Bottenheim *et al.* [1990] are typically about a factor of 5 larger than in sea-salt. The Na size distributions imply that the sea-salt aerosol is well aged and that much of the original sea-salt has been lost. This is reasonable since this aerosol must have been transported a substantial distance from open ocean areas. If sea-salt is the original source of the Br, then the lifetime of Br in the air mass must be much longer than that of sea-salt. This implies that the Br is efficiently recycled, perhaps by the mechanism of Fan and Jacob [1992]. Here I propose a mechanism by which the bromine is released from sea-salt particles shortly after their formation.

The basic features of this mechanism are the following: (1) Gas phase free radicals are efficiently trapped in sea-salt aerosol particles. (2) These radicals induce the free radical chain oxidation of dissolved SO_2 . (3) One product of this chain reaction is peroxydisulfuric acid, $\text{H}_2\text{S}_2\text{O}_8$, also known as Caro's acid; this can oxidize bromide ions to hypobromous acid, HOBr. (4) Subsequent reaction of HOBr with bromide ions results in the release of readily photolyzed bromine molecules to the gas phase. (5) In addition, at lower pH where the free radical chain reaction is not effective, radical-radical reactions can directly produce Br_2 . (6) Finally, the return of BrO or HOBr to sea-salt particles can release additional Br_2 in a potentially autocatalytic cycle. Steps (5) and (6) may also help to reactivate Br after it is converted to HBr by gas phase

Copyright 1995 by the American Geophysical Union.

Paper number 94JD00358.
0148-0227/95/94JD-00358\$05.00

photochemistry. Most of the individual processes have been previously recognized as being important in cloud water chemistry [Jacob, 1986; McElroy, 1986; Chameides and Stelson, 1992] or as a means of recycling Br in the Arctic [Fan and Jacob, 1992]. However, the potential for these processes to provide an initial source of active Br has not been recognized.

Release of Halogens from Sea-Salt Particles as a Result of Sulfur Oxidation

I assume here that the initial release of Br is from liquid sea-salt aerosol particles. It is reasonable to assume that these particles are liquid rather than crystalline even though the typical temperatures of the Arctic spring (230 to 250 K) are below the eutectic point for NaCl solutions (252 K). Small droplets have a pronounced tendency to both supercool and become supersaturated. Also, although the absolute humidity of Arctic air is low, the relative humidity, which determines if salt particles will deliquesce, is high. Since the particles are formed as liquid drops, they may well remain liquid throughout their residence time in the atmosphere.

The chemical reactions occurring in sea-salt particles are very different from those occurring in sulfate aerosol particles. For the purpose of the estimates to be made here, I assume that the sea-salt particles have the same composition as the "low relative humidity" case (80% RH) of Chameides and Stelson [1992]. This gives an ionic strength of 4.6 M, $[Na^+] = 3.6$ M, $[Br^-] = 4.7 \times 10^{-3}$ M, and an initial alkalinity of 0.013 M. For the present rough calculations, all activity coefficients are set equal to unity. This should not produce excessive errors for neutral and singly charged species. The only doubly charged ion that affects the chemistry considered here is SO_3^{2-} ; the effect of ionic strength on S(IV) equilibria can be accounted for by using the equilibrium constants measured by Millero *et al.* [1989] in concentrated NaCl solutions. Although the use of activities would result in more accurate concentrations, the results of rate calculations would not necessarily be improved.

The gas solubilities used here are given in Table 1, equilibrium constants for rapid liquid phase equilibria are given in Table 2, and liquid phase rate constants are in Table 3. Methods used to estimate temperature dependencies are discussed in Appendix A.

The initial pH of the droplets should be near that of seawater (pH=8) because of the presence of dissolved HCO_3^- . The alkalinity, A , of the initial drop is given by

$$A = [HCO_3^-] + 2[CO_3^{2-}]. \quad (1)$$

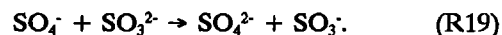
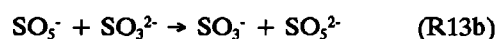
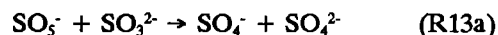
As CO_2 is displaced from the drop by stronger acids, the pH slowly drops. Under polar sunrise conditions (200 ppt of SO_2 , 240 K), CO_2 is almost completely displaced from the drops by SO_2 . The pH is then controlled by the S(IV) acid-base equilibria (E18) and (E19). This maintains the pH near 7. As SO_3^{2-} is oxidized, the speciation among sulfur compounds changes so that

$$A = [HSO_3^-] + 2[SO_3^{2-}] + 2[SO_4^{2-}]_{\text{ox}} + [HSO_4^-]. \quad (2)$$

The pH changes very slowly until the initial alkalinity is exhausted. The pH then drops rapidly as additional acid is produced. Because of the strong dependence of the solubility of S(IV) (i.e., the sum of SO_2 , HSO_3^- , and SO_3^{2-}) on pH this produces a substantial change in the liquid phase chemistry.

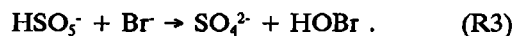
The amount of time for which the pH remains high is determined by the rate of oxidation of S(IV). Chameides and Stelson [1992] found that oxidation by ozone, reaction (R1), can exhaust the buffering in a few minutes for conditions typical of the marine boundary layer. Although the rate constant for reaction (R1) is greatly reduced at low temperatures, this is partially compensated for by the increased gas solubilities. As a result, the buffering should be exhausted in a time that is much shorter than the particle lifetime. The uptake of gas phase acids, such as HNO_3 , should be negligible during this brief initial period.

S(IV) is also oxidized in a free radical chain reaction. This is initiated by reaction of SO_3^{2-} with strongly oxidizing free radicals such as OH, Cl_2^- , and Br_2^- (reactions (R17), (R18), and (R20)). The resulting sulfite radical rapidly adds O_2 to form SO_5^- . The chain is propagated via

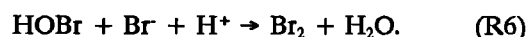


Any radical-radical reaction could terminate the chain; reaction (R24) is the most probable because SO_5^- is the least reactive radical involved in the chain and is therefore present in the largest concentration. Caro's acid is produced by reaction (R13b) followed by equilibrium (E15).

Caro's acid is known to react with halide ions, e.g.,

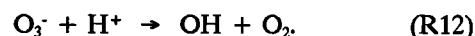
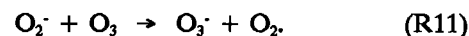


This leads to the production of elemental bromine via



Br_2 escapes to the gas phase where it is readily photolyzed to produce Br. At 298 K, with a typical seawater ratio of Cl to Br, roughly equal amounts of HOCl and HOBr are produced by reactions (R2) and (R3). At 240 K, production of HOBr predominates. Under these conditions, substantial amounts of Cl_2 are not produced until the Br is exhausted. The data of Jobson *et al.* [1994] implies a gas phase Br to Cl ratio between 400:1 and 1200:1.

There is a much larger flux of gas phase HO_2 than OH to the drops. Although HO_2 and its conjugate base, O_2^- , are not particularly strong oxidants in solution, they can form more strongly oxidizing free radicals by means of the reactions



Lelieveld and Crutzen [1991] have argued that this is the dominant source of OH in cloud drops. As pointed out by Zafiriou [1974] and discussed further in the following

section, OH is rapidly and almost completely converted to Br_2^- in seawater. Since Br_2^- reacts rapidly with SO_3^{2-} (reaction (R20) and $[\text{SO}_3^{2-}]$ is very large at pH 7 (nearly 1/2 the alkalinity), virtually every OH produced in solution should initiate the free radical chain reaction.

The upper limit to the number of free radical chains initiated by reaction (R11) is given by the flux of HO_2 to the drop. Since sea-salt particle radii are much larger than mean free paths in air, the flux is determined primarily by gas phase diffusion [Schwartz, 1986]. Let ϕ be the rate of transport of HO_2 per unit liquid phase volume. Then if the partial pressure of HO_2 is P_{HO_2} and the particle radius is a , ϕ is given by [Schwartz, 1986]

$$\phi = \frac{3D_G P_{\text{HO}_2}}{a^2 RT} \quad (3)$$

where D_G is the gas phase diffusion coefficient. For trace gases in air, D_G in units of $\text{cm}^2 \text{s}^{-1}$ may be estimated by

$$D_G = (0.200) \left(\frac{T}{298} \right)^{1.75} \left(\frac{29}{M_w} \right)^{0.5} \quad (4)$$

For 1 ppt of HO_2 at 240 K with $a^2 = 2.0 \times 10^{-8} \text{ cm}^2$, we have $\phi = 1.0 \times 10^{-6} \text{ M s}^{-1}$. For a steady state between this source and reaction (R11), if the drop is in equilibrium with 40 ppb of gas phase O_3 , we have $[\text{O}_2^-] = 4.5 \times 10^{-7} \text{ M}$.

In addition to undergoing reaction (R11), $\text{HO}_2(\text{aq})$ may either reevaporate from the drop or be consumed by reaction (R26). The characteristic time for reaction of O_2^- via (R11) is 0.45 s. Since this is much shorter than the gas phase mass transport characteristic time, $(H^*_{\text{HO}_2} P_{\text{HO}_2} / \phi)$, of 180 s, the HO_2 radicals do not reevaporate. This gas phase mass transport time is for diffusion of material from the drops, not from the gas phase to the drops. It therefore depends on gas solubility. The solubility is calculated using the effective Henry's law constant, H^* ; this includes the acid dissociation, equilibrium (E16). Since the time for reaction is much longer than the 0.7 ms characteristic time for liquid phase diffusion (Appendix B), the OH radicals are produced uniformly throughout the drop. At pH 7, $[\text{HO}_2]$ is less than 1% of $[\text{O}_2^-]$. The resulting characteristic time for reaction of O_2^- via reaction (R26) is 6.5 s. Thus as long as the pH is high, over 90% of the HO_2 radicals that enter the drop undergo reaction (R11) and the number of free radical chains initiated is near the upper limit.

The alkalinity of the drop determines how much S(IV) can be oxidized before the pH drops. The amount of Caro's acid produced is determined by the alkalinity and the competition between reaction (R13b) and reactions (R13a) and (R1). At 25° C, $k_{13b}/k_{13a} = 0.41$ [Deister and Warneck, 1990]. Also, ozone oxidation tends to dominate over the free radical mechanism [Chameides and Stelson, 1992]. Thus the yield of Caro's acid is only about 4% of H_2SO_4 . However, the yield may be substantially different at lower temperatures. The activation energies for reactions (R13b) and (R13a) estimated in Appendix A yield $k_{13b}/k_{13a} = 11$ at 240 K. Thus the chain reaction might produce mostly Caro's acid at 240 K.

The ratio of the yield of Caro's acid to sulfate produced by reaction (R1) is given by

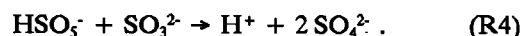
$$\frac{[\text{H}_2\text{SO}_5]}{[\text{H}_2\text{SO}_4]} = \frac{k_{13b}[\text{SO}_5^-]}{k_1[\text{O}_3]} \quad (5)$$

If reaction (R24) is the major chain termination reaction, the resulting steady state $[\text{SO}_5^-]$ is

$$[\text{SO}_5^-] = \sqrt{\frac{\phi}{2k_{24}}} \quad (6)$$

At 240 K this yields $[\text{SO}_5^-] \approx 6.0 \times 10^{-8} \text{ M}$ and $[\text{H}_2\text{SO}_5]/[\text{H}_2\text{SO}_4] \approx 1.0$. Thus up to one third of the alkalinity could be converted to Caro's acid. Since the calculated $[\text{SO}_5^-]$ is smaller than $[\text{O}_2^-]$, reaction (R25) is the dominant sink if it has a rate constant that is comparable to or larger than that of reaction (R24). Unfortunately, the rate constant for reaction (R25) has not been measured.

The Caro's acid produced by reaction (R13b) will not necessarily oxidize halide ions. Caro's acid is also known to oxidize S(IV) via



This reaction is faster than (R3) and, at pH=7 the concentrations of SO_3^{2-} and Br^- are comparable. However, once the pH drops, reaction (R4) ceases to be effective; furthermore the corresponding reaction with HSO_3^- is much slower [Betterson and Hoffman, 1988]. To evaluate the effect of (R4), we must compare the lifetime of HSO_5^-

$$\tau(\text{HSO}_5^-) = \frac{1}{k_{12}[\text{SO}_3^{2-}]} \quad (7)$$

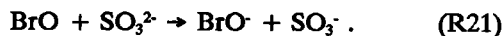
to the lifetime of SO_3^{2-} ,

$$\tau(\text{SO}_3^{2-}) < \frac{1}{k_{13b}[\text{SO}_5^-]} \quad (8)$$

For the conditions assumed here, these lifetimes are 11 and 12 s, respectively. Reaction with O_3 makes the latter lifetime smaller. Thus although a significant fraction of the Caro's acid should react by (R4), a large part of the alkalinity could still be in the form of Caro's acid at the time the pH drops. Since $A = 2.8[\text{Br}^-]$ and because of reaction (R6), less than 20% of the alkalinity needs to be converted to Caro's acid in order to release all the Br from the drop.

At 240 K with $[\text{Br}^-] = 4.7 \times 10^{-3} \text{ M}$, the lifetime of Caro's acid is 4.2 hours; this is much shorter than the particle lifetime. The characteristic times for the HOBr produced are (in milliseconds) for liquid phase diffusion (Appendix B), 0.7; gas phase diffusion, 0.09; chemical reaction (R6), 0.04. Thus the rate of escape from the drop is determined by the rate of liquid phase diffusion and most of the HOBr oxidizes Br instead of escaping from the drop.

Models of Arctic ozone depletion [McConnell *et al.*, 1992; Fan and Jacob, 1992] show concentrations of BrO up to 30 ppt. In solution, BrO is thermodynamically capable of oxidizing SO_3^{2-} [Stanbury, 1989],



If this reaction proceeds at a fast enough rate to compete with reevaporation of BrO, then it should greatly enhance the production of Caro's acid and potentially cause the release of Br from the aerosol to be autocatalytic.

Another potential means of initiating the chain reaction is the oxidation of SO_3^{2-} by NO_2 . Although the mechanism of this reaction is unknown, the electron transfer reaction (R22) is thermodynamically feasible [Stanbury, 1989]. With $[\text{SO}_3^{2-}] = A/2$, the lifetime of liquid phase NO_2 with respect to this reaction is $\tau_R = 12 \mu\text{s}$. Since this is much smaller than the characteristic time for liquid phase diffusion, $\tau_{LD} = 700 \mu\text{s}$, the rate is controlled by the characteristic time for combined reaction and diffusion [Schwartz, 1986]; this is $(5\tau_{LD}\tau_R/3)^{1/2} = 120 \mu\text{s}$. Because of the low solubility of NO_2 the characteristic time for gas phase diffusion from the drop is only $0.10 \mu\text{s}$; thus the surface of the drop is in equilibrium with gas phase NO_2 . With a gas phase NO_2 mixing ratio of 30 ppt, reaction (R22) initiates 2% as many chains as 1 ppt of HO_2 . Thus this reaction is not significant after sunrise.

However, reaction (R22) may be important as a dark reaction. Because the chain termination is second order, the rate of free radical oxidation goes as the square root of the rate of initiation. Before sunrise, with NO_2 as the only significant gas phase radical, the rate of Caro's acid production is one seventh of that estimated above for HO_2 on the basis of equation (5). This is sufficient to release about 40% of the initial Br. As a result, a reservoir of gas phase Br could accumulate before polar sunrise. Some HO_2 may be present at night because of the reaction of O_3 with olefins; 5×10^5 molecules cm^{-3} of HO_2 are required to equal reaction (R22) in initiating free radical chains.

Another possible source of liquid phase radicals is the reaction of O_3 with H_2O_2 (R10). If the particles are in equilibrium with the gas phase, the ratio of radical production from reaction (R10) to that from reaction (R11) is

$$\frac{2k_{10}H_{\text{H}_2\text{O}_2}K_{17}P_{\text{H}_2\text{O}_2}}{k_{11}H_{\text{HO}_2}K_{18}P_{\text{HO}_2}} = 4.5 \times 10^{-10} \frac{P_{\text{H}_2\text{O}_2}}{P_{\text{HO}_2}} \quad (9)$$

Mass transfer effects increase this ratio by about a factor of 400; nevertheless, reaction (R10) is insignificant in comparison to reaction (R11), even in the dark.

The production of Caro's acid is much less efficient at higher temperatures. First, higher temperatures reduce the solubility of O_3 and therefore increase the lifetime of O_2^- . For example, at 298 K with 40 ppb of ozone the lifetime of O_2^- with respect to reaction (R11) is 1.3 s. The longer lifetime and reduced solubility of HO_2 increase the likelihood of HO_2 reevaporation from the drop. $[\text{O}_2^-]$ and therefore the effect of reactions (R26) and (R25) also increase. At 298 K, with 20 ppt of HO_2 , as might be encountered in the marine boundary layer, reaction (R11) gives a steady state $[\text{O}_2^-]$ of 3.0×10^{-5} M. At pH 7 the

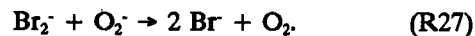
resulting lifetime of O_2^- with respect to reaction (R26) is then just 33 ms; thus this becomes the dominant sink. As a result, only about 15% of the HO_2 radicals arriving at the drop are converted to OH and the rate of initiation of radical chains is only about a factor of 2 larger than with 1 ppt of HO_2 at 240 K. Furthermore, the efficiency of chain propagation is reduced at higher temperatures because of reduced solubility of SO_2 . Thus the rate of Caro's acid production by reaction (R13b) is not changed very much by increased temperature. However, the large temperature dependencies of reactions (R13a) and (R1) result in a faster rate of SO_4^{2-} production and therefore a smaller yield of Caro's acid. In addition, the loss of Caro's acid by means of reaction (R4) is greater at higher temperatures. During the Arctic summer, SO_2 is much lower than in winter; this further reduces the efficiency of the chain reaction. As a result this mechanism is probably not important in either the Arctic summer or the global marine boundary layer.

Release of Bromine by Free Radical Reactions

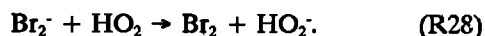
When the alkalinity is fully converted to sulfate, the pH drops sharply. The calculations in the previous section indicate that the Caro's acid produced during the high pH interval may or may not be sufficient to oxidize all the sea-salt Br. Under moderate pH conditions, Br_2 may be produced by radical-radical reactions in solution.

The OH radical has an extremely short lifetime in sea-salt solutions because it reacts rapidly with halide ions. This proceeds via HOX^\cdot radicals (equilibria E20 and E21). For HOCl^\cdot the acid-catalyzed reaction (R16) dominates over unimolecular dissociation for pH less than about 9; for HOBr^\cdot the unimolecular reaction (R14) dominates (R15) above pH 4. At 298 K the equilibrium amounts of HOBr^\cdot and HOCl^\cdot in sea-salt solutions are roughly equal. Since the diffusion-controlled rate constants for (R16) and (R15) are virtually identical, roughly equal amounts of Cl and Br form if the pH is below 4. Above this pH, production of Br dominates, as discussed by Zafiriou [1974]. At low temperatures, HOBr^\cdot is favored and the formation of Br predominates over Cl for all pH even if reaction (R14) is very slow. Of course, depletion of Br from the particle eventually causes the formation of Cl to be favored.

Halogen atoms are rapidly converted to dihalogen radicals by equilibria (E22) and (E23). Both Cl_2^\cdot and Br_2^\cdot rapidly oxidize S(IV) [Shoute *et al.*, 1991]. However, at low pH, where S(IV) concentrations are low, radical-radical reactions may predominate. Although Br_2^\cdot oxidizes superoxide



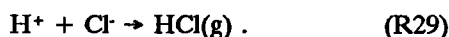
it reduces HO_2



This may liberate Br_2 from sea-salt. In contrast, Cl_2^\cdot oxidizes both O_2^- and HO_2 . These reactions prevent the buildup of Cl_2^\cdot or Br_2^\cdot to levels where significant halogen molecule production can result from self-reaction.

Both the rate constant and products of reaction (R28) have been questioned by *Wagner and Strehlow* [1987]. However, other rate constants resulting from their experiments are inconsistent with established values. This may be due to their neglect of the reaction of HO₂ with Br₂ in the complex mechanism used to fit the rate constants; if so, Wagner and Strehlow's conclusions on reaction (R28) are probably not valid.

To evaluate the production of Br₂ by reaction (R28), we need an estimate of the pH. At 240 K in the presence of 50 ppt of H₂O₂, the dominant S(IV) oxidation reaction is (R9) if the pH is below 5.9. Eventually, a steady state pH is established with the production of acidity by S(IV) oxidation being balanced by the evaporation of HCl from the drop:



The rate constant, k_{HCl} , for (R29) can be obtained from the requirement that at equilibrium the fluxes of HCl to and from the drop must be equal. If the drop radius is a and the gas phase diffusion coefficient is D_{HCl} we have for the rate constant of reaction (R29)

$$k_{\text{HCl}} = \frac{3D_{\text{HCl}}}{a^2 RT K_6} \quad (10)$$

Setting the rate of reaction (R29) equal to twice the rate of S(IV) oxidation, we obtain a steady state pH of 3.3 for the conditions considered here. Uptake of HNO₃ will lower the pH and increase the rate of Br₂ production estimated in the following. However, particle NO₃⁻ is much lower than particle SO₄²⁻ during the Arctic winter and spring [*Bottenheim et al.*, 1990].

At 240 K with 1 ppt of HO₂ and 40 ppb of O₃, the major aqueous phase sink of HO₂ is reaction (R26) rather than (R11) if the pH is less than 5.8. Reaction (R26) is faster than reevaporation for pH greater than 2.9. Treating (R26) as the sole HO₂ sink, at steady state we have

$$[\text{O}_2] = \sqrt{\frac{\phi K_{16}}{2k_{26}[\text{H}^+]}} \quad (11)$$

with ϕ given by equation (3). At pH 3.3 this yields $[\text{O}_2] \approx 2 \times 10^{-8}$ M. The rate of Br₂ formation is equal to the rate of reaction (R11) times the branching ratio between reactions (R27) and (R28). Thus

$$\frac{d[\text{Br}_2]}{dt} = k_{11}[\text{O}_2][\text{O}_3] \frac{k_{28}[\text{H}^+]}{k_{28}[\text{H}^+] + k_{27}K_{16}} \quad (12)$$

This rate is a maximum at pH 4.5, independent of ϕ and O₃. At p 3.3 this rate is about 4×10^{-8} M s⁻¹ and all the Br in a sea-salt particle could be oxidized in about 16 hours. At pH 4.5 this rate is 1×10^{-7} M s⁻¹ and the Br could be oxidized in about 6 hours.

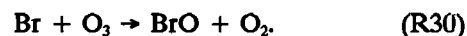
Some of the Br released is converted to HBr and should return to the particle phase. Most of the HBr

condenses on the highly acidic fine sulfate particles since these have most of the aerosol surface area [*Staebler et al.*, 1994]. *Li et al.* [1990] have observed that most of the particulate Br is in the fine sulfate particles. At the very low pH of the sulfate particles, this mechanism is insignificant.

Under global marine boundary layer conditions (298 K, 20 ppt HO₂, 20 ppb O₃, 50 ppt SO₂) the pH is controlled by the balance between (R29) and (R1); this gives a steady state pH of 6.4. Under these conditions, equation (10) is valid for pH between 3.9 and 9.2; this yields $[\text{O}_2] \approx 2 \times 10^{-6}$ M. However, the rate of production of Br₂ is much less than the rate of reaction (R11) due to the competition between (R27) and (R28). The resulting Br₂ formation rate is 1×10^{-8} Ms⁻¹ so that the Br lifetime is about 60 hours. Additional acidification of the particles by HNO₃ uptake increases the Br₂ formation rate according to equations (10) and (11). The maximum Br₂ production rate at pH 4.5 gives a Br lifetime of 12 hours. *Rancher and Kriz* [1980] have reported that a large fraction of the particulate sea-salt Br is converted to gas phase inorganic Br in the course of 1 day.

Autocatalytic Release of Halogens

In addition to these primary release mechanisms, there are possible autocatalytic cycles for the release of bromine from sea-salt. Gas phase Br atoms are converted into BrO via

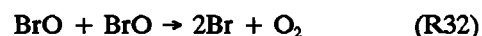


As noted above, BrO radicals may initiate free radical reactions in the particle phase. Also, gas phase Br is converted into either HBr by reaction with hydrocarbons or HOBr via

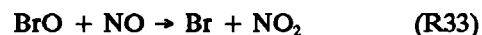


If HOBr returns to the sea-salt particles, it can oxidize Br to Br₂ via reaction (R6). This reaction may also occur on suspended ice crystals or on the snowpack; the corresponding reaction with Cl has been observed [*Abbatt and Molina*, 1992]. The result is the conversion of one active Br (HOBr) into two active Br atoms (Br₂). If more than half the Br atoms released are converted to HOBr, this results in an amplification of the photochemically active Br in the air mass. If the production of HBr exceeds HOBr, then not all the HBr is recycled and Br gradually accumulates in this inactive form unless there is another means of recycling HBr. Although the primary Br₂ production mechanisms are relatively slow, they may be important in maintaining active Br levels if the yield of HOBr is slightly less than the yield of HBr.

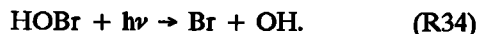
Processes that favor the production of HBr instead of HOBr are the conversion of BrO back to Br atoms



or



and the photolysis of HOBr



These reactions are essential parts of the catalytic cycle that destroys O_3 . If reaction (R6) is the main means of recycling active Br, then the efficiency of the recycling should be very sensitive to the details of the gas phase chemistry.

Reactions (R32) and (R34) are much slower for chlorine than for bromine, as a result the autocatalytic cycle should be much more efficient for Cl. Also, in the marine troposphere there is much more HO_2 than in the Arctic. This favors the production of HOCl and therefore shifts the cycle toward the autocatalytic mode. In the global marine atmosphere, where the primary reactions discussed here are not very efficient, these cycles may be critical to the formation of significant active Cl concentrations. Evidence that significant active Cl is produced in the marine boundary layer has been given by Keene *et al.* [1990] and Pszenny *et al.* [1993]. However, the rate of Cl release by reaction (R5) is less than the rate of release by (R29). At 273 K about 2 ppb of HOCl(g) is needed for (R5) to release Cl as fast as (R29), while at 298 K over 50 ppb of HOCl is needed. Thus this mechanism does not explain the high rate of Cl release from sea-salt.

Conclusions

Under conditions encountered during polar sunrise, bromine molecules may be released from sea-salt aerosol particles on a timescale of a few hours by either the production of Caro's acid in the free radical oxidation of S(IV) at high pH or the direct free radical oxidation of bromide at moderate pH. These mechanisms are capable of converting virtually all the sea-salt bromide into gas phase bromine. The former mechanism requires both low temperature and high SO_2 concentrations; as a result it causes Br_2 release only during the winter and early spring, as is observed. The latter mechanism could oxidize significant amounts of sea-salt Br in the global marine boundary layer. HOCl and Cl_2 are only minor products of these reactions.

The evaluation of these mechanisms at low temperatures is very uncertain because of incomplete physical-chemical data. In particular, the yield of Caro's acid depends critically on the temperature dependence of the rate constant and branching ratio of the free radical oxidation of S(IV) via reactions (R13a) and (R13b). In addition, data are needed on the mechanism and temperature dependencies of reaction (R22), the possible occurrence of reactions (R20) and (R25), and the effect of ionic strength on these rate constants.

In addition to the primary release mechanisms, there are possible autocatalytic cycles that may enhance the release of bromine from sea-salt once some active bromine is formed. These are the initiation of liquid phase free radical chemistry by BrO supplied from the gas phase and the oxidation of bromide ions to elemental bromine by HOBr supplied from the gas phase. Evaluation of these processes will require coupling the appropriate liquid phase chemistry to a detailed model of the gas phase chemistry.

Appendix A: Estimates of Temperature Dependencies

Many of the equilibrium and rate constants used here have only been measured near room temperature. To estimate temperature dependencies, it is much better to use estimates of entropy changes rather than enthalpy changes; this is because entropies usually vary in a more systematic and predictable manner than enthalpies. Thus most of these estimates are made by estimating ΔS and then determining the value of ΔH required to give the correct rate or equilibrium constant at the temperature of measurement.

To estimate temperature dependencies for gas solubilities, entropies of solution were estimated by the method of Berdnikov and Bazhin [1970]. The solubilities of HOCl, HOBr, Cl_2 , and Br_2 were calculated from thermodynamic data tabulated by Wagman *et al.* [1982] and by Benson [1976] (for HOBr(g)). The origin and reliability of these data are not clear; in particular the quoted uncertainty ($\pm 2 \text{ kcal mol}^{-1}$) in ΔH_f° for HOBr(g) leads to a factor of 30 uncertainty in the solubility. The resulting HOBr solubility is only a little larger than the solubilities of Br and Br_2 ; this amounts to assuming that HOBr is almost entirely nonpolar, with very little tendency to hydrogen bond with water. The larger solubility of HOCl must be due to hydrogen bonding; this should be less effective for HOBr since the OH bond is less polar, as indicated by the fact that HOBr is a weaker acid than HOCl. Even the upper limit to the solubility of HOBr is smaller than the solubility of HOCl. The calculated solubilities of HOCl are consistent with the experimental estimates of Hanson and Ravishankara [1991] for H_2SO_4 solutions.

For equilibria (E16) and (E17), temperature dependencies were obtained by using the observation that the entropies of dissociation of all uncharged acids are near $-11R$ [Pitzer, 1937]. Equilibrium (E15) was assumed to have the same ΔS as (E19).

Equilibria (E20) through (E23) all involve a neutral species combining with an ion to form an ion. From the arguments given by Pitzer [1937], we should expect reactant and product ions to have similar entropies of solution. If we consider a cycle consisting of removing the reactants to the gas phase, conducting the reaction in the gas phase, and returning the products to the solution, we see that ΔS_R for the solution reaction should be nearly equal to ΔS_G for the gas phase reaction minus the entropy of solution of the neutral species, ΔS_S . Let ΔS_N be the entropy change for the reaction of the corresponding gas phase neutral species. Then ΔS_G differs from ΔS_N only by the difference in the electronic entropies of the ions and the neutral species. The halide ions and the neutral molecules corresponding to the products have electronic entropies of zero. The halogen atoms have $S^\circ_{\text{elec}} \approx R \ln 4$, from the $^2P_{3/2}$ ground state. The molecular ions have $S^\circ_{\text{elec}} \approx R \ln 2$, from spin. Therefore we have for all of these reactions

$$\Delta S_R = \Delta S_N + 3R \ln 2 - \Delta S_S \quad (\text{A1})$$

Using data from Benson [1976] we have $\Delta S_N/R$ equal to -13.5 , -13.3 , -12.9 , and -12.6 for reactions (E20), (E21), (E22), and (E23), respectively. From Berdnikov and

Bazhin [1970] we have $\Delta S_R/R$ equal to 10.1, 10.1, 11.6, and 12.6 for the same reactions. We therefore find $\Delta S_R/R$ equal to -21.5, -21.3, -22.4, and -23.1 for these reactions.

Electron transfer reactions generally have low activation energies, ranging from <0 to 35 kJ mol^{-1} , but most often 5 to 10 kJ mol^{-1} [Alfassi *et al.*, 1990; Huie and Clifton, 1990; Shoute *et al.*, 1991; Huie *et al.*, 1991]. In contrast to the usual rule cited above, most of the variation in the rates of these reactions is in the entropy, not the energy, of activation. Accordingly, reactions (R11), (R13b), (R19), (R22), (R26), (R27), (R28), (R17), (R18), and (R10) were all assumed to have activation energies of 10 kJ mol^{-1} . For the diffusion controlled reactions (R12), (R16), and (R15) a reasonable activation energy is 17.5 kJ mol^{-1} [Huie and Clifton, 1990]; this arises from the temperature dependence of the viscosity of water.

Eigen and Kustin [1962] put forward a mechanism for reactions (R5) and (R6) in which HOX and X $^-$ are in rapid equilibrium with an adduct that undergoes a diffusion-controlled reaction with H $^+$. The rapid equilibria are similar to those discussed above and therefore should have $\Delta S \approx -22R$; this implies enthalpy changes of $-21.3 \text{ kJ mol}^{-1}$ for the Cl reaction and $-54.4 \text{ kJ mol}^{-1}$ for the Br reaction. With an activation energy of 17.5 kJ mol^{-1} for the diffusion-controlled step, the activation energies for reactions (R5) and (R6) are -3.8 kJ mol^{-1} and $-36.9 \text{ kJ mol}^{-1}$, respectively. The rate constants at 293 K were calculated from the values reported by Eigen and Kustin for reactions (R7) and (R8) and the equilibrium constants measured by Connick and Chia [1959] and Liebhaftsky [1934, 1939]. These were combined with the above activation energies to obtain the values listed in Table 3 for reactions (R5) through (R8). The resulting small temperature dependence for reaction (R5) is consistent with the approximate results obtained by Hanson and Ravishankara [1991] in H $_2$ SO $_4$ solutions at 263 K.

The temperature dependence of reaction (R14) was estimated by assuming that the reverse reaction is diffusion limited ($1.3 \times 10^{10} \text{ M s}^{-1}$ at 298 K), and by estimating the temperature dependence for the equilibrium constant ($3.2 \times 10^4 \text{ M}$ at 298 K) as described above. This gives $\Delta S \approx 21.6R$, greater than for reaction (E6) by the difference in the electronic entropies of OH and Br.

Reaction (R13a) is an O atom transfer and might have an activation energy similar to the activation energy of 44 kJ mol^{-1} for reaction (R1); this assumption was used in Table 3. However, one might also argue that the A factor for this reaction should be similar to reactions (R2) and (R3). This assumption leads to an activation energy of only 5.0 kJ mol^{-1} for (R13a) and would cause this channel to be increasingly favored over (R13b) as the temperature drops. Reaction (R4) was assumed to have the same A factor as reactions (R2) and (R3). Reaction (R24) must proceed via a cyclic transition state. Since it is quite fast, it is likely that the A factor is not too different from the rate constant, so that the temperature dependence is small.

Appendix B: Characteristic Time for Diffusion From a Drop

The literature contains a variety of expressions for the characteristic time for liquid phase diffusion. There is no

single, compelling way to define this for the reaction of a species entering a drop because the rate is never entirely controlled by liquid phase diffusion. However, if a species is produced uniformly throughout a drop at rate S and escapes to the gas phase, there is a well defined liquid phase lifetime. This can be obtained by solving the steady state continuity equation

$$S = -\frac{D_L}{r^2} \frac{\partial}{\partial r} \left(r^2 \frac{\partial [A]}{\partial r} \right) \quad (\text{B1})$$

subject to the boundary condition $[A]=0$ at the surface of the drop. This amounts to assuming that the escape from the drop is controlled only by liquid phase diffusion. The solution is

$$[A] = \frac{S}{6D_L} (a^2 - r^2) \quad (\text{B2})$$

If we integrate over the volume of the drop to obtain the average concentration and divide by the production term, S , we obtain for the average lifetime

$$\tau_{LD} = \frac{a^2}{15D_L} \quad (\text{B3})$$

Acknowledgments: I thank J.C. McConnell for many helpful discussions. This work was supported by grants from the Natural Sciences and Engineering Research Council of Canada and the AES/NSERC Science Subvention Program. This is publication 93-3 of the Canadian Institute for Research in Atmospheric Chemistry.

References

- Abbatt, J. P. D., and M. J. Molina, The heterogeneous reaction of HOCl + HCl \rightarrow Cl $_2$ + H $_2$ O on ice and nitric acid trihydrate: Reaction probabilities and stratospheric implications, *Geophys. Res. Lett.*, **19**, 461-464, 1992.
- Alfassi, Z. B., R. E. Huie, P. Neta, and L. C. T. Shoute, Temperature dependence of the rate constants for reaction of inorganic radicals with organic reductants, *J. Phys. Chem.*, **94**, 8800-8005, 1990.
- Anlauf, K.G., R. Mickie, and N.B.A. Trivett, Measurements of ozone during polar sunrise experiment 1992, *J. Geophys. Res.*, **99**, 25,345-25,353, 1994.
- Barrie, L. A., J. W. Bottenheim, R. C. Schnell, P. J. Crutzen, and R. A. Rasmussen, Ozone destruction and photochemical reactions at Polar Sunrise in the lower Arctic atmosphere, *Nature*, **334**, 138-141, 1988.
- Barrie, L. A., R. M. Staebler, D. Toom, B. Georgi, G. den Hartog, S. Landsberger, and D. Wu, Arctic aerosol size-segregated chemical observations in relation to ozone depletion during Polar Sunrise 1992, *J. Geophys. Res.*, **99**, 25,439-25,451, 1994.
- Benson, S. W., *Thermochemical Kinetics*, 2nd ed., Wiley-Interscience, New York, 1976.
- Berdnikov, V. M., and N. M. Bazhin, Oxidation-reduction potentials of certain inorganic radicals in aqueous solutions, *Russ. J. Phys. Chem. Engl. Transl.*, **44**, 395-398, 1970.
- Betterson, E. A., and M. R. Hoffmann, Oxidation of aqueous SO $_2$ by peroxydisulfate, *J. Phys. Chem.*, **92**, 5962-5965, 1988.

- Bottenheim, J. W., L. A. Barrie, E. Atlas, L. E. Heidt, H. Niki, R. A. Rasmussen, and P. B. Shepson, Depletion of lower tropospheric ozone during Arctic spring: The polar sunrise experiment 1988, *J. Geophys. Res.*, **95**, 18,555-18,568, 1990.
- Brimblecombe, P., and S. L. Clegg, The solubility and behaviour of acid gases in the marine aerosol, *J. Atmos. Chem.*, **7**, 1-18, 1988.
- Chameides, W. L., and A. W. Stelson, Aqueous-phase chemical processes in deliquescent sea-salt aerosols: A mechanism that couples the atmospheric cycles of S and sea-salt, *J. Geophys. Res.*, **97**, 20,565-20,580, 1992.
- Connick, R. E., and Y.-T. Chia, The hydrolysis of chlorine and its variation with temperature, *J. Am. Chem. Soc.*, **81**, 1280-1284, 1959.
- Deister, U., and P. Warneck, Photooxidation of SO_3^{2-} in aqueous solution, *J. Phys. Chem.*, **94**, 2191-2198, 1990.
- Eigen, M., and K. Kustin, The kinetics of halogen hydrolysis, *J. Am. Chem. Soc.*, **84**, 1355-1361, 1962.
- Fan, S.-M., and D. J. Jacob, Surface ozone depletion in Arctic spring sustained by bromine reactions on aerosols, *Nature*, **359**, 522-524, 1992.
- Fortnum, D. H., C. J. Battaglia, S. R. Cohen, and J. O. Edwards, The kinetics of the oxidation of halide ions by monosubstituted peroxides, *J. Am. Chem. Soc.*, **82**, 778-782, 1960.
- Hanson, D. R., and A. R. Ravishankara, The reaction probabilities of ClONO_2 and N_2O_5 on 40 to 75% sulfuric acid solutions, *J. Geophys. Res.*, **96**, 17,307-17,314, 1991.
- Hoffmann, M. R., On the kinetics and mechanism of oxidation of aequated sulfur dioxide by ozone, *Atmos. Environ.*, **20**, 1145-1154, 1986.
- Huie, R. E., and C. L. Clifton, Temperature dependence of the rate constants for reactions of the sulfate radical, SO_4^- , with anions, *J. Phys. Chem.*, **94**, 8561-8567, 1990.
- Huie, R. E., and P. Neta, Chemical behavior of SO_3^- and $\text{SO}_3^{\cdot-}$ radicals in aqueous solutions, *J. Phys. Chem.*, **88**, 5665-5669, 1984.
- Huie, R. E., and P. Neta, Kinetics of one-electron transfer reactions involving ClO_2 and NO_2 , *J. Phys. Chem.*, **90**, 1193-1198, 1986.
- Huie, R. E., and P. Neta, Rate constants for some oxidations of S(IV) by radicals in aqueous solutions, *Atmos. Environ.*, **21**, 1743-1747, 1987.
- Huie, R. E., L. C. T. Shoute, and P. Neta, Temperature dependence of the rate constants for reaction of the carbonate radical with inorganic reductants, *Int. J. Chem. Kinet.*, **23**, 541-552, 1991.
- Jacob, D. J., Chemistry of OH in remote clouds and its role in the production of formic acid and peroxymonosulfate, *J. Geophys. Res.*, **91**, 9807-9826, 1986.
- Jobson, B. T., H. Niki, Y. Yokouchi, J. Bottenheim, F. Hopper, and R. Leaitch, Measurements of $\text{C}_2\text{-C}_6$ hydrocarbons during the Polar Sunrise 1992 Experiment, *J. Geophys. Res.*, **99**, 25,355-25,368, 1994.
- Keene, W. C., A. A. P. Pszenny, D. J. Jacob, R. A. Duce, J. N. Galloway, J. J. Schuttl-Tokos, H. Sievering, and J. F. Boatman, The geochemical cycling of reactive chlorine through the marine troposphere, *Global Biogeochem. Cycles*, **4**, 407-430, 1990.
- Klanning, U. K., K. Sehested, and J. Holman, Standard Gibbs energy of formation of hydroxyl in aqueous solution. Rate constants for the reaction $\text{ClO}_2^- + \text{O}_3 = \text{O}_3^- + \text{ClO}_2$, *J. Phys. Chem.*, **89**, 760-763, 1985.
- Lelieveld, J., and P. J. Crutzen, The role of clouds in tropospheric photochemistry, *J. Atmos. Chem.*, **12**, 229-267, 1991.
- Li, S.-M., J. W. Winchester, J. D. Kahl, S. J. Oltmans, R. C. Schnell, and P. J. Sheridan, Arctic boundary layer ozone variations associated with nitrate, bromine, and meteorology: A case study, *J. Geophys. Res.*, **95**, 22,433-22,440, 1990.
- Li, S.-M., Y. Yokouchi, L. A. Barrie, K. Muthuramu, P. B. Shepson, J. W. Bottenheim, W. T. Sturges, and S. Landsberger, Organic and inorganic bromine compounds and their compositions in the Arctic Troposphere during Polar Sunrise, *J. Geophys. Res.*, **99**, 25,415-25,428, 1994.
- Liebhaufsky, H. A., The equilibrium constant of the bromine hydrolysis and its variation with temperature, *J. Am. Chem. Soc.*, **56**, 1500-1505, 1934.
- Liebhaufsky, H. A., The hydrolysis of bromine, The hydration of the halogens, The mechanism of certain halogen reactions, *J. Am. Chem. Soc.*, **61**, 3513-3519, 1939.
- Lind, J. A., and G. L. Kok, Henry's law determination for aqueous solutions of hydrogen peroxide, methylhydroperoxide, and peroxyacetic acid, *J. Geophys. Res.*, **91**, 7889-7895, 1986.
- McArdle, J. V., and M. R. Hoffmann, Kinetics and mechanism of the oxidation of aequated sulfur dioxide by hydrogen peroxide at low p , *J. Phys. Chem.*, **87**, 5425-5429, 1983.
- McConnell, J. C., G. S. Henderson, L. Barrie, J. Bottenheim, H. Niki, C. H. Langford, and E. M. Templeton, Photochemical bromine production implicated in Arctic boundary-layer ozone depletion, *Nature*, **355**, 150-152, 1992.
- McElroy, M. B., The aqueous oxidation of SO_2 by OH radicals, *Atmos. Environ.*, **20**, 323-330, 1986.
- Millero, F. J., J. P. Hershey, G. Johnson, and J.-Z. Zhang, The solubility of SO_2 and the dissociation of H_2SO_3 in NaCl solutions, *J. Atmos. Chem.*, **8**, 377-389, 1989.
- Mozurkewich, M., Reactions of HO_2 with free radicals, *J. Phys. Chem.*, **90**, 2216-2221, 1986.
- Neta, P., R. E. Huie, and A. B. Ross, Rate constants for reactions of inorganic radicals in aqueous solution, *J. Phys. Chem. Ref. Data*, **17**, 1027-1284, 1988.
- Pitzer, K. S., The heats of ionization of water, ammonium hydroxide, carbonic, phosphoric, and sulfuric acids. The variation of ionization constants with temperature and the entropy change with ionization, *J. Am. Chem. Soc.*, **59**, 2365-2371, 1937.
- Pszenny, A. A. P., W. C. Keene, D. J. Jacob, S. Fan, J. R. Maben, M. P. Zetwo, M. Springer-Young, and J. N. Galloway, Evidence of inorganic chlorine gases other than hydrogen chloride in marine surface air, *Geophys. Res. Lett.*, **20**, 699-702, 1993.
- Rancher, J., and M. A. Kritz, Diurnal fluctuations of Br and I in the tropical marine atmosphere, *J. Geophys. Res.*, **85**, 5581-5587, 1980.
- Schwarz, H. A., and R. W. Dodson, Equilibrium between hydroxyl radicals and thallium(II) and the oxidation potential of $\text{OH}(\text{aq})$, *J. Phys. Chem.*, **88**, 3643-3647, 1984.
- Schwartz, S. E., Gas and aqueous phase chemistry of HO_2 in liquid water clouds, *J. Geophys. Res.*, **89**, 11,589-11,598, 1984.
- Schwartz, S. E., Mass transport considerations pertinent to aqueous-phase reactions of gases in liquid-water clouds, in *Chemistry of Multiphase Atmospheric Systems*, edited by W. Jaeschke, Springer-Verlag, New York, 1986.
- Schwartz, S. E., and W. H. White, Solubility equilibria of the nitrogen oxides and oxyacids in dilute aqueous solution, in *Advances in Environmental Science and Engineering*, vol. 4, edited by J. R. Pfaflin and E. N. Ziegler, pp. 1-45, Gordon and Breach, New York, 1981.
- Sehested, K., J. Holman, and E. J. Hart, Rate constants and products of the reactions of e_{aq}^- , O_3 , and H with ozone in aqueous solutions, *J. Phys. Chem.*, **87**, 1951-1954, 1983.
- Shoute, L. C. T., Z. B. Alfassi, P. Neta, and R. E. Huie, Temperature dependence of the rate constants for

- reaction of dihalide and azide radicals with inorganic reductants, *J. Phys. Chem.*, **95**, 3238-3242, 1991.
- Staebler, R. M., G. denHartog, B. Georgi, and T. Dusterdieck, Aerosol size distributions in Arctic haze during the Polar Sunrise Experiment 1992, *J. Geophys. Res.*, **99**, 25,429-25,437, 1994.
- Stachelin, J., and J. Hoigne, Decomposition of ozone in water: Rate of initiation by hydroxide ions and hydrogen peroxide, *Environ. Sci. Technol.*, **16**, 676-681, 1982.
- Stanbury, D. M., Reduction potentials involving inorganic free radicals in aqueous solution, in *Advances in Inorganic Chemistry*, vol. 33, edited by A. G. Sykes, pp. 69-138, Academic, San Diego, Calif., 1989.
- Sutton, H. C., and M. T. Downes, Reactions of the HO₂ radical in aqueous solutions with bromine and related compounds, *J. Chem. Soc. Faraday Trans. 1*, **68**, 1498-1507, 1972.
- Wagner, I., and H. Strehlow, On the flash photolysis of bromide ions in aqueous solutions, *Ber. Bunsenges. Phys. Chem.*, **91**, 1317-1321, 1987.
- Wagman, D. D., W. H. Evans, V. B. Parker, R. H. Schumm, I. Halow, S. M. Bailey, K. L. Churney, and R. L. Nuttall, The NBS tables of chemical thermodynamic properties: Selected values for inorganic and C₁ and C₂ organic substances in SI units, *J. Phys. Chem. Ref. Data*, **11**, (Suppl. 2), 1982.
- Wilhelm, E., R. Battino, and R. J. Wilcock, Low pressure solubility of gases in liquid water, *Chem. Rev.*, **77**, 219-262, 1977.
- Zafiriou, O. C., Sources and reactions of OH and daughter radicals in seawater, *J. Geophys. Res.*, **79**, 4491-4497, 1974.

Michael Mozurkewich, Department of Chemistry, York University, 4700 Keele Street, North York, Ontario M3J 1P3, Canada E-mail Fs300530@SOL.YORKU.CA

(Received July 26, 1993; revised February 2, 1994; accepted February 3, 1994.)